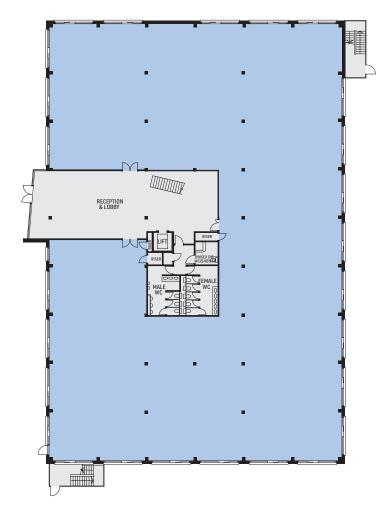
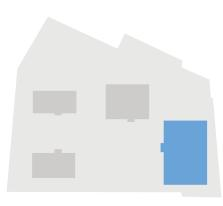
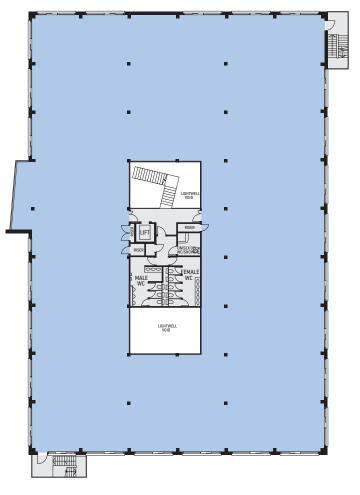


GROUND FLOOR





FIRST FLOOR

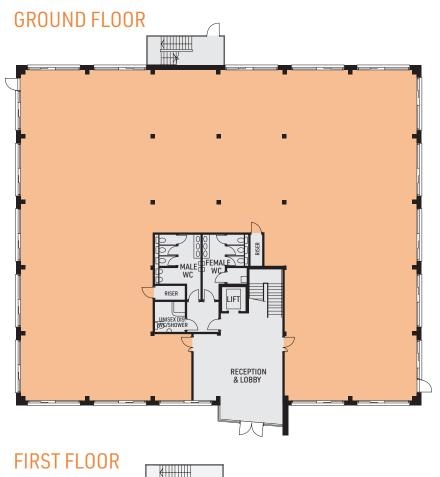


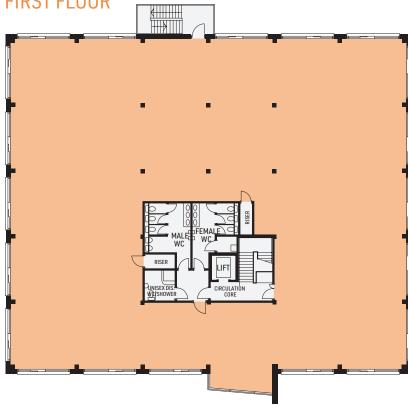
Net Internal Floor Areas

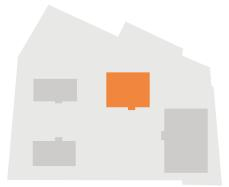
	sq. m.	sq. ft.
First	1,408	15,156
Ground	1,339	14,413
Reception	152	1,636
Total	2,899	31,205

Parking: 123 spaces

CЗ







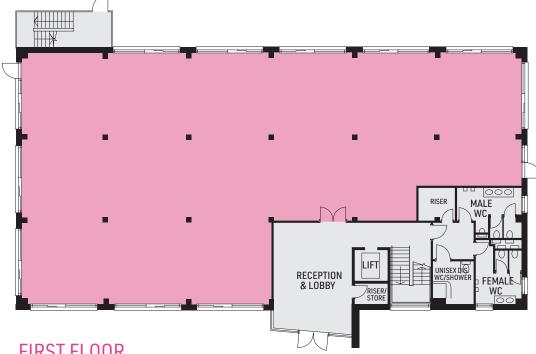
Net Internal Floor Areas

	sq. m.	sq. ft.
First	798	8,590
Ground	735	7,912
Reception	57	614
Total	1,590	17,116

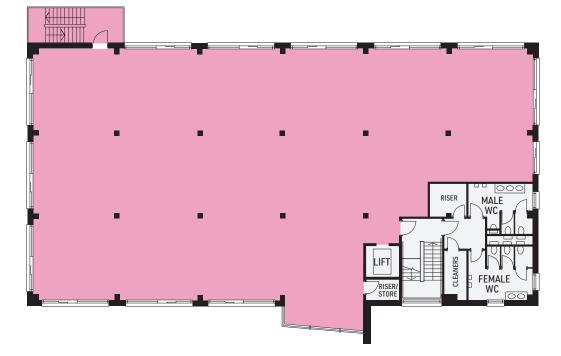
Parking: 68 spaces

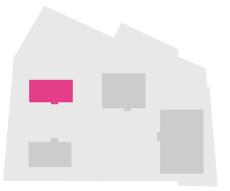
 \mathbb{Z}

GROUND FLOOR



FIRST FLOOR



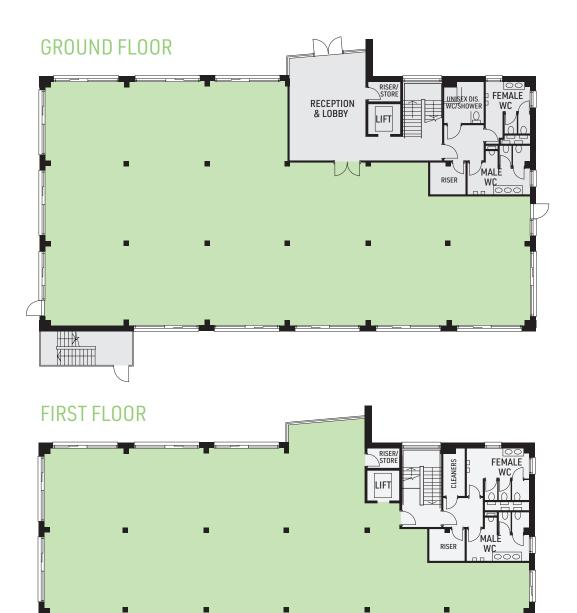


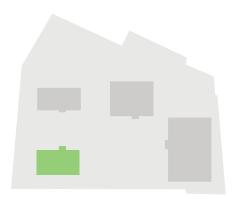
Net Internal Floor Areas

	sq. m.	sq. ft.
First	464	4,994
Ground	423	4,553
Reception	36	388
Total	923	9,935

Parking: 39 spaces







Net Internal Floor Areas

	sq. m.	sq. ft.
First	464	4,994
Ground	423	4,553
Reception	36	388
Total	923	9,935

Parking: 39 spaces